## Deck Plans • CARNIVAL SPLENDOR®

2206

2210

2205

220

-uno

i i i 1111

EL EL EL.

2436

2447 2451

EL EL EL

2435

2444

## **ACCOMMODATIONS SYMBOL LEGEND**

▲ Twin Bed and Single Sofa Bed

- IN

EL EL 和 私 私

11 SSC1 <u>п</u>

1367

137

1397: 1401: 1405: 1409: 1415:

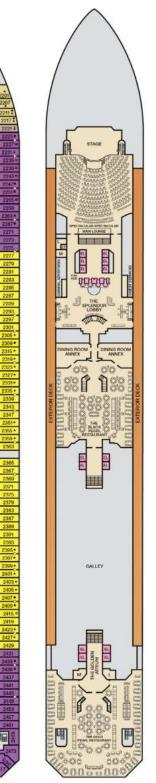
1408: 1419:

1388: 1392: 1396: 1400: 1404:

EL OZ EL

1359;

- ★ 2 Twin Beds (convert to King) and Single Sofa Bed
- 2 Twin Beds (convert to King) and 1 Upper Pullman
- 2 Twin Beds (convert to King) and 2 Upper Pullmans ■ 2 Twin Beds (convert to King), Single Sofa Bed and 1 Upper Pullman
- t 2 Twin Beds (convert to King) and Double Sofa Bed
- 2 Twin Beds (convert to King), Single Sofa Bed with
- Convertible Bunk



Stateroom with 2 Porthole Windows

★ Twin Beds do not convert to a King Bed.

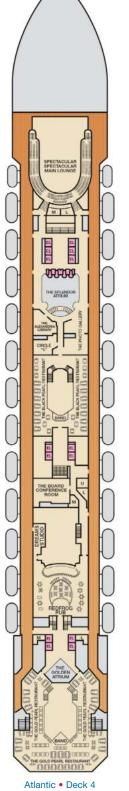
U Unisex Wheelchair Accessible Restroom

All accommodations are non-smoking.

to change.

Connecting staterooms (ideal for families and groups of friends)

Stateroom features and layouts may vary. Deck plan is subject





Accessible staterooms are available for guests with disabilities.

For details, please contact: For US guests: Call Guest Access

https://www.carnival.com/about-carnival/special-needs.aspx\_

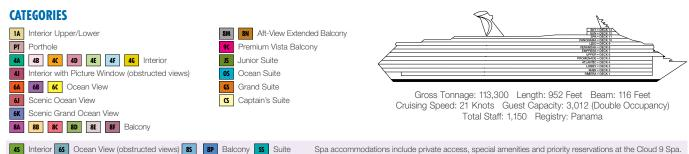
Reservations Department, Guest Services: Australia 13 31 94;

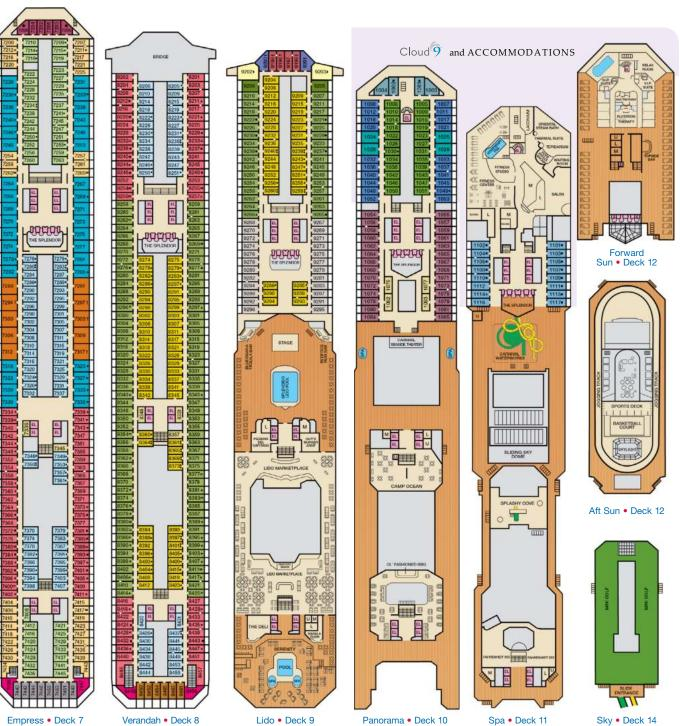
For Australia and New Zealand guests: Call the Carnival

Services at 1-800-438-6744 ext. 70025, or visit

New Zealand 0800 442 095.

EL. EL.





Riviera • Deck 1

Main • Deck 2

Lobby • Deck 3

Promenade • Deck 5

Upper • Deck 6

## CARNIVAL SPLENDOR

**Deck Plans**